

# E-Learning at Park High School Student guide to SharePoint



## Student guide to SharePoint

This is a short step by step guide to help you to access home learning and class materials from home.

You will need access to a computer and the internet to do so. Students can access SharePoint in school, in our IT rooms and Learning Resource Centre.

If you need further support, please visit our LRC at break and lunchtimes and ask a SharePoint Champion.



### Park High School App Toolkit



Microsoft SharePoint - access department student resources



Microsoft Teams – complete assignments and quizzes



Microsoft Notebook – make notes, complete worksheets and assignments

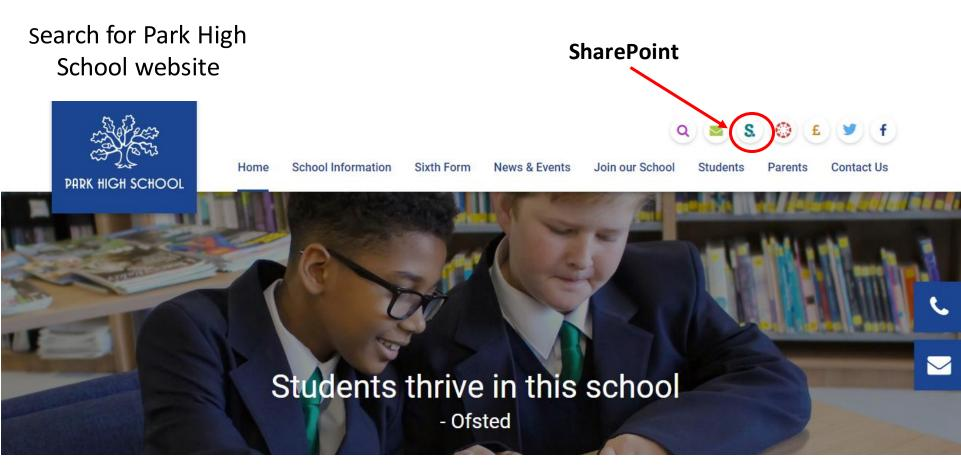






I want to	IOS App	IOS Link	Android App	Android Link
Access my files	One Drive	https://apps.apple.co m/gb/app/microsoft- onedrive/id47753795 8	One Drive	https://play.google.co m/store/apps/details? id=com.microsoft.sky drive&hl=en_GB
Access the web	Chrome	https://apps.apple.co m/gb/app/google- chrome/id535886823	Chrome	https://play.google.co m/store/apps/details? id=com.android.chro me&hl=en_GB
Write a document	Word App	https://apps.apple.co m/gb/app/microsoft- word/id586447913	Word App	https://play.google.co m/store/apps/details? id=com.microsoft.offi ce.word&hl=en_GB
Review assignments and hand in work  Collaborate with others	Teams App	https://apps.apple.co m/gb/app/microsoft- teams/id1113153706	Teams App	https://play.google.co m/store/apps/details? id=com.microsoft.tea ms&hl=en_GB
Create a presentation	Powerpoint App	https://apps.apple.com /gb/app/microsoft- powerpoint/id5864495 34	Powerpoint App	https://play.google.co m/store/apps/details? id=com.microsoft.offi ce.powerpoint&hl=en

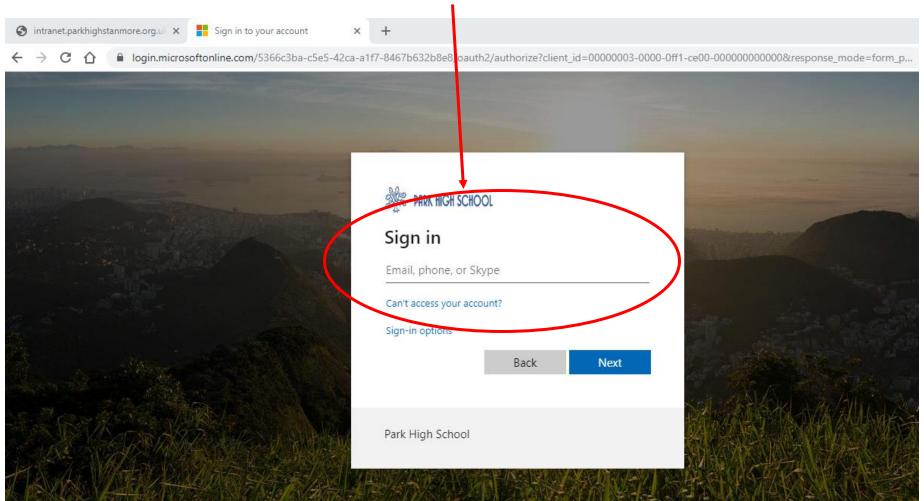
## Off Site Accessing Sharepoint



#### Click on Chrome



- Type in your 'username'
   @parkhighstanmore.org.uk
- 2. Then, your password you log in with

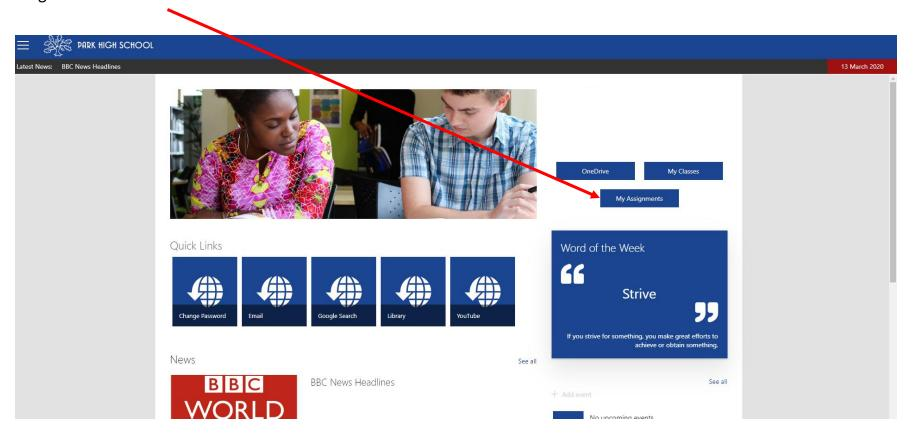




#### How to check 'My assignments'

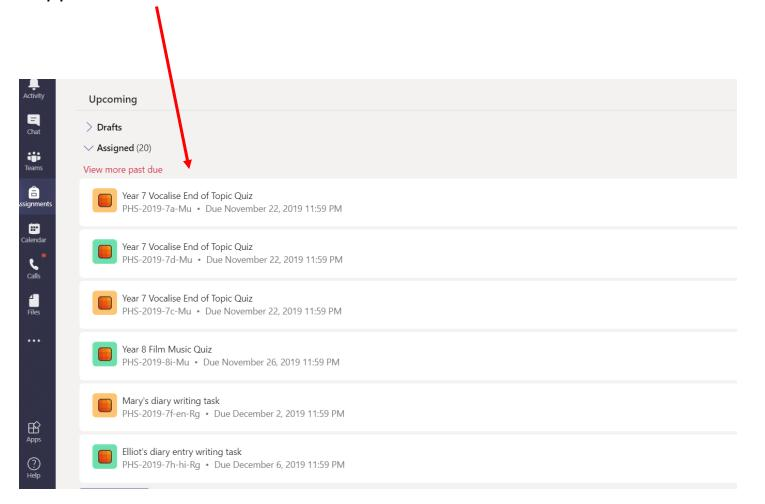
This should take you to the SharePoint home page.

Click on the My assignments button.





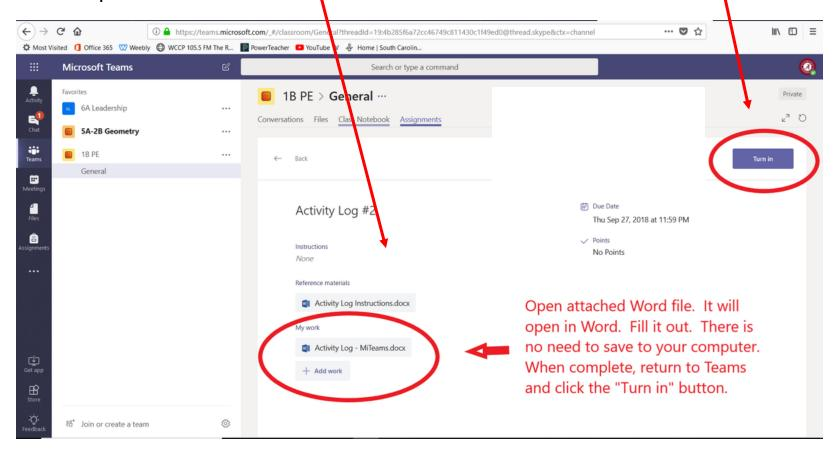
All assignments that have been set by your teachers will appear as below on Teams.





Follow the teacher instructions on the assignment. You may be asked to complete work on a document attached (as below) or to upload a new document with the work completed.

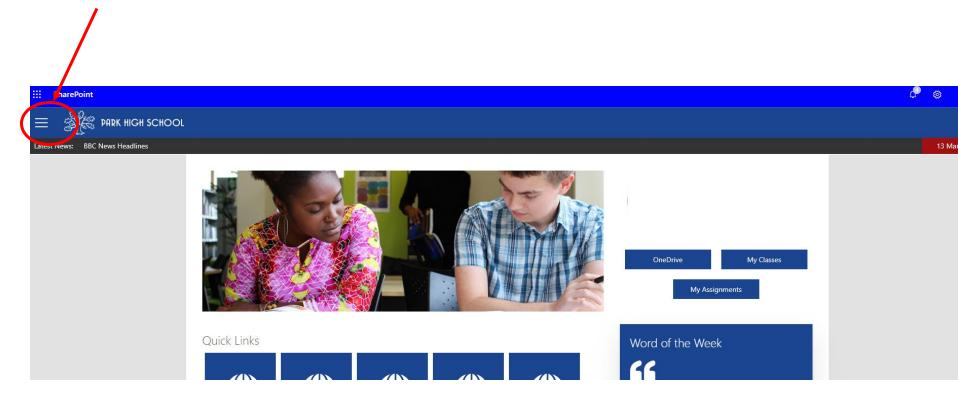
When you have completed the work. Click on the purple 'Turn in' button to submit it to your teacher for marking and feedback.





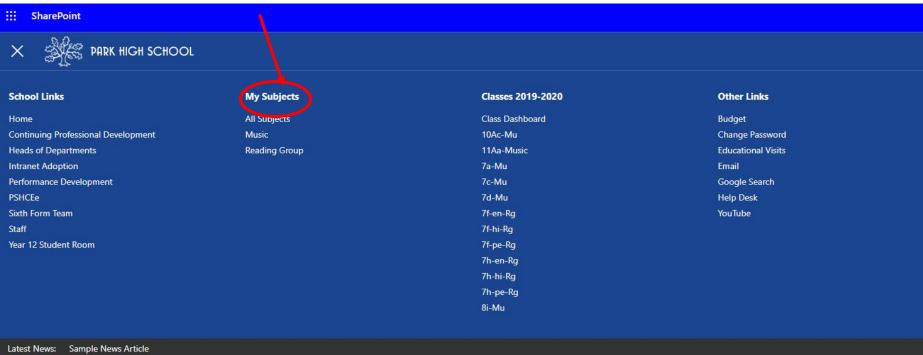
#### How to access resources from my subjects

Click on the Mega Menu (Three horizontal lines) to open up the subject sites.





Links to your subjects. Click on the subject you want to access resources.





OneDrive

My Classes

My Assignments



You will see your year group folder. Here you can access any resources your teacher has asked you to access.

